"Pioneer Sampler" 2009 BOM Quilt




An Original Quilt Designed by TK Harrison, BOMquilts.com Brought to you by BOMquilts.com and AbbiMays.com





Block 10: Adjusted Five-Patch



NOTE: Because this is a quilt made with a number of lovely-colored fabrics, we are giving you the basic color for each block, but please use your creativity with the fabrics in the kit to create your own, unique style with your blocks. Additionally, our cutting chart for the Baby Quilt will be for the "Udder Cowboy" fabrics and our cutting chart for the Twin Quilt will be the "Butterfly Fling" fabrics. Use your imagination!

All Seams 1/4"
Finished Baby Quilt = 36" x 45"
Finished Block for Baby Quilt = 9"
Unfinished Block for Baby Quilt = 9 1/2"

Finished Twin Quilt = 63" x 81"
Finished Block for Twin Quilt = 18"
Unfinished Block for Twin Quilt = 18
1/2"

Fabric: "Udder Cowboy" from Sew Treasured for Moda Fabrics or "Butterfly Fling" from Me & My Sister for Moda Fabrics

Press in the direction of the arrows.

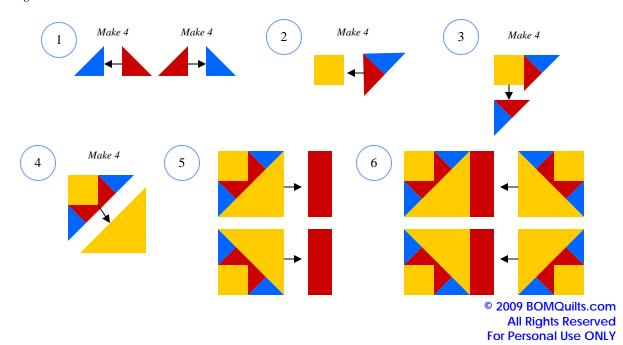
Baby Quilt (9" blocks)

Fabric	Cut
Red	TWO (2) 3" squares
Red	TWO (2) 2 1/4 x 4 1/8" strips
Red	ONE (1) 2 1/4" x 9 1/2" strips
Blue	TWO (2) 3" squares
Yellow	FOUR (4) 2 1/4" squares
Yellow	TWO (2) 4 1/2" squares

Twin Quilt (18" blocks)

Fabric	Cut
Pink	TWO (2) 4 3/4" squares
Pink	TWO (2) 4 1/8" x 7 3/4" strips
Pink	ONE (1) 4 1/8" x 18 1/2" strips
Blue	TWO (2) 4 3/4" squares
Yellow	FOUR (4) 4 1/8" squares
Green	TWO (2) 8" squares

- Cut the Red & Blue 3" squares TWO (2) times diagonally, corner-to-corner so you end up with FOUR (4) triangles per square
- Cut the Yellow 4 1/2" square ONE (1) time diagonally, corner-to-corner so you end up with TWO (2) triangles



"Pioneer Sampler" 2009 BOM Quilt




An Original Quilt Designed by TK Harrison, BOMquilts.com
Brought to you by BOMquilts.com and AbbiMays.com





Block 10: Adjusted Five-Patch



NOTE: Because this is a quilt made with a number of lovely-colored fabrics, we are giving you the basic color for each block, but please use your creativity with the fabrics in the kit to create your own, unique style with your blocks. Additionally, our cutting chart for the Baby Quilt will be for the "Udder Cowboy" fabrics and our cutting chart for the Twin Quilt will be the "Butterfly Fling" fabrics. Use your imagination!

All Seams 1/4"
Finished Baby Quilt = 36" x 45"
Finished Block for Baby Quilt = 9"
Unfinished Block for Baby Quilt = 9 1/2"

Finished Twin Quilt = 63" x 81"
Finished Block for Twin Quilt = 18"
Unfinished Block for Twin Quilt = 18
1/2"

Fabric: "Udder Cowboy" from Sew Treasured for Moda Fabrics or "Butterfly Fling" from Me & My Sister for Moda Fabrics

Press in the direction of the arrows.

