## "Pioneer Sampler" 2009 BOM Quilt




An Original Quilt Designed by TK Harrison, BOMquilts.com
Brought to you by BOMquilts.com and AbbiMays.com





Block 3: Four Inside Four



**NOTE:** Because this is a quilt made with a number of lovely-colored fabrics, we are giving you the basic color for each block, but please use your creativity with the fabrics in the kit to create your own, unique style with your blocks. Additionally, our cutting chart for the Baby Quilt will be for the "Udder Cowboy" fabrics and our cutting chart for the Twin Quilt will be the "Butterfly Fling" fabrics. Use your imagination!

All Seams 1/4"
Finished Baby Quilt = 36" x 45"
Finished Block for Baby Quilt = 9"
Unfinished Block for Baby Quilt = 9 1/2"

Finished Twin Quilt = 63" x 81"
Finished Block for Twin Quilt = 18"
Unfinished Block for Twin Quilt = 18
1/2"

Fabric: "Udder Cowboy" from Sew Treasured for Moda Fabrics or "Butterfly Fling" from Me & My Sister for Moda Fabrics

Press in the direction of the arrows.


## Baby Quilt (9" blocks)

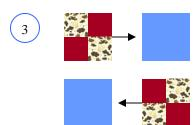
Fabric	Cut
Blue	TWO (2) 5" squares
Red	FOUR (4) 2 3/4" squares
White	FOUR (4) 2 3/4" squares

## Twin Quilt (18" blocks)

Fabric	Cut
Blue	TWO (2) 9 1/2" squares
Yellow	FOUR (4) 5" squares
White	FOUR (4) 5" squares







Make TWO (2)

