



"Chocolate Cake and Roses" 2013 Six-Month BOM Quilt



An Original Quilt Designed by TK Harrison, BOMquilts.com Brought to you by BOMquilts.com, AbbiMays.com & Aurifil Thread

Luscious fabrics are used to make this one of our new favorites! www.BOMquilts.com! All Seams 1/4" Finished Quilt = 68" square Finished Block for Quilt = 15" Unfinished Block for Quilt = 15 1/2" Fabric: "Double Chocolat" Designed by 3 Sisters for Moda Purchase the Kit from www.AbbiMays.com. Purchase Aurifil Thread from Aurifil

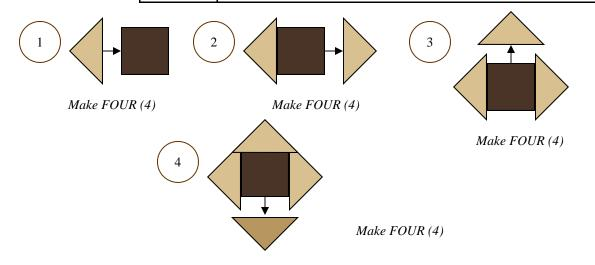
Press in the direction of the arrows. Remember to clip your triangle corners!



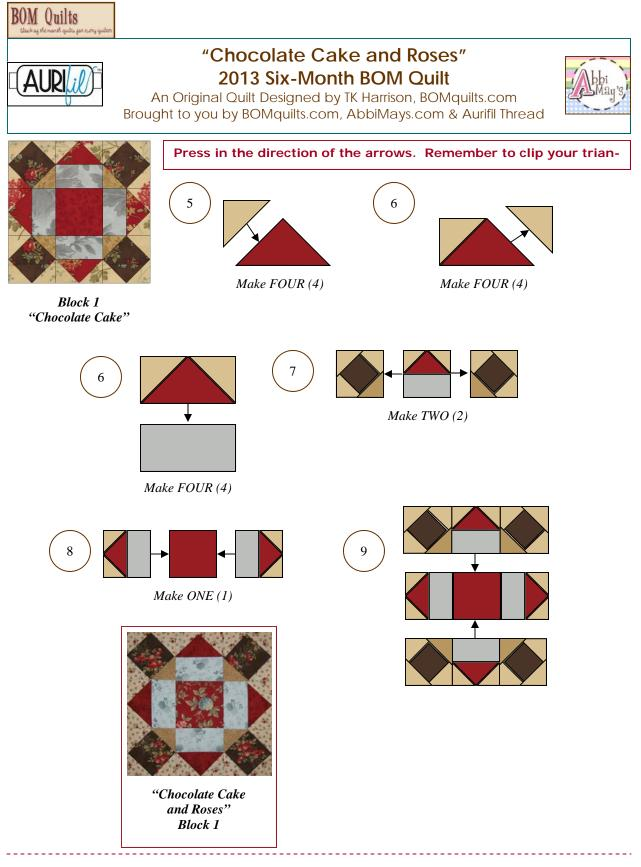
Block 1 "Chocolate Cake"

Since there are a number of colorways in this fabric line, I will use the basic color of the fabric and you use your own ingenuity to choose which fabrics you feel would be the best match for placement.

Cutting for Block 1:	
Red	Cut ONE (1) 5 1/2" square
Red	Cut ONE (1) 6 1/4" square - then cut the square diagonally, corner-to-corner, TWO (2) times. You will end up with FOUR (4) triangles.
Brown	Cut FOUR (4) 4" squares
Tan	Cut TWO (2) 3 3/8" squares - then cut the square diagonally, corner-to-corner, ONE (1) time. You will end up with TWO (2) triangles per square for a total of FOUR (4) triangles.
Beige	Cut TEN (10) 3 3/8" squares - then cut the square diagonally, corner-to-corner, ONE (1) time. You will end up with TWO (2) triangles per square for a total of TWENTY (20) triangles.
Blue	Cut FOUR (4) 3" x 5 1/2" strips



Download your "Chocolate Cake and Roses" 2013 Six-Month Block of the Month free quilt project from <u>www.BOMquilts.com</u>, quilt fabric kit from <u>www.AbbMays.com</u> and Aurifil thread from <u>Aurifil</u>!



Download your "Chocolate Cake and Roses" 2013 Six-Month Block of the Month free quilt project from <u>www.BOMquilts.com</u>, quilt fabric kit from <u>www.AbbMays.com</u> and Aurifil thread from <u>Aurifil</u>!

> © 2013 BOMQuilts.com All Rights Reserved For Personal Use ONLY





"Chocolate Cake and Roses" 2013 Six-Month BOM Quilt



An Original Quilt Designed by TK Harrison, BOMquilts.com Brought to you by BOMquilts.com, AbbiMays.com & Aurifil Thread

Luscious fabrics are used to make this one of our new favorites! <u>www.BOMquilts.com</u>! All Seams 1/4" Finished Quilt = 68" square Finished Block for Quilt = 15" Unfinished Block for Quilt = 15 1/2" Fabric: "Double Chocolat" Designed by 3 Sisters for Moda Purchase the Kit from <u>www.AbbiMays.com</u>. Purchase Aurifil Thread from <u>Aurifil</u>

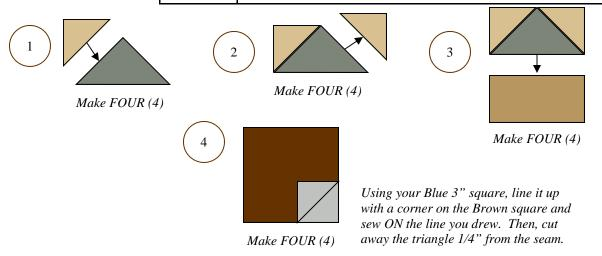
Press in the direction of the arrows. Remember to clip your triangle corners!



Block 2

Since there are a number of colorways in this fabric line, I will use the basic color of the fabric and you use your own ingenuity to choose which fabrics you feel would be the best match for placement.

Cutting for Block 2:		
Red	Cut ONE (1) 5 1/2" square	
Blue	Cut FOUR (4) 3" squares - then draw a diagonal line, corner-to-corner, ONE (1) time on the back of each square.	
Dk. Blue	Cut ONE (1) 6 1/4" square - then cut the square diagonally, corner-to-corner, TWO (2) times. You will end up with FOUR (4) triangles.	
Brown	Cut FOUR (4) 5 1/2" squares	
Beige	Cut FOUR (4)) 3 3/8" squares - then cut the square diagonally, corner-to-corner, ONE (1) time. You will end up with TWO (2) triangles per square for a total of EIGHT (8) triangles.	
Tan	Cut FOUR (4) 3" x 5 1/2" strips	



Download your "Chocolate Cake and Roses" 2013 Six-Month Block of the Month free quilt project from <u>www.BOMquilts.com</u>, quilt fabric kit from <u>www.AbbMays.com</u> and Aurifil thread from <u>Aurifil</u>!

> © 2013 BOMQuilts.com All Rights Reserved For Personal Use ONLY





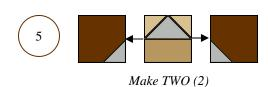
"Chocolate Cake and Roses" 2013 Six-Month BOM Quilt



An Original Quilt Designed by TK Harrison, BOMquilts.com Brought to you by BOMquilts.com, AbbiMays.com & Aurifil Thread



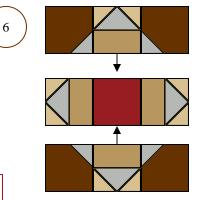
Press in the direction of the arrows. Remember to clip your trian-



Block 2



Make ONE (1)





"Chocolate Cake and Roses" Block 2

Download your "Chocolate Cake and Roses" 2013 Six-Month Block of the Month free quilt project from <u>www.BOMquilts.com</u>, quilt fabric kit from <u>www.AbbMays.com</u> and Aurifil thread from <u>Aurifil</u>!

_ _ _ _ _ _ _ _ _ _ _ _ _ _ _ _ _

© 2013 BOMQuilts.com All Rights Reserved For Personal Use ONLY