BOMquilts.com



"Modern Framed Classics: Bright & Beautiful" 2015 BOM Quilt



An Original Quilt Designed by TK Harrison, BOMquilts.com Brought to you by BOMquilts.com, AbbiMays.com & Aurifil Thread



The 2015 block of the month quilt joins the growing trend of the modern quilt movement with classical quilt blocks pieced within modern frames. These attributes, along with this bold fabric combination, is what makes it Bright and Beautiful! This BOM quilt is for confident beginners up to advanced quilters.

www.BOMquilts.com!

All Seams 1/4"
Finished Quilt = 75" x 95"
Finished Block for Quilt = 18"
Unfinished Block for Quilt = 18 1/2"



Cutting for Block #12	
Blue Tonal Floral	Cut ONE (1) 5 7/8" x 13 1/8" strip
Blue Tonal Floral	Cut ONE (1) 5 7/8" x 18 1/2" strip
Blue Tonal Floral	Cut ONE (1) 2 1/4 x 13 1/8" strip
Blue Tonal Floral	Cut ONE (1) 2 1/4" x 11 1/4" strip
Yellow Floral Tonal	Cut FOUR (4) 2 1/4" x 4 1/8" strips
White Multi-Packed Floral	Cut TWO (2) 4 1/2" squares
Green Floral Tonal	Cut ONE (1) 4 1/8" square
White	Cut FIVE (5) 4 1/2" squares. On the back side of the squares, draw a diagonal line, corner-to-corner, ONE (1) time.
White	Cut FOUR (4) 2 1/4" x 4 1/8" strips



Aurifil thread suggestions: #2021, #2311, #2543, #21015, #210102

Download your "Modern Framed Classics: Bright & Beautiful" 2015 Block of the Month FREE quilt pattern from www.BOMquilts.com, quilt fabric kit from www.AbbMays.com and Aurifil thread from Aurifil!



"Modern Framed Classics: Bright & Beautiful" 2015 BOM Quilt



An Original Quilt Designed by TK Harrison, BOMquilts.com Brought to you by BOMquilts.com, AbbiMays.com & Aurifil Thread



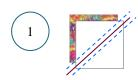
The 2015 block of the month quilt joins the growing trend of the modern quilt movement with classical quilt blocks pieced within modern frames. These attributes, along with this bold fabric combination, is what makes it Bright and Beautiful! This BOM quilt is for confident beginners up to advanced quilters.

www.BOMquilts.com!

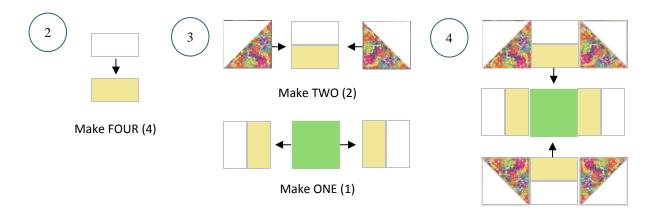
All Seams 1/4"
Finished Quilt = 75" x 95"
Finished Block for Quilt = 18"
Unfinished Block for Quilt = 18 1/2"







Place the 4 1/2" WHITE square on the 4 1/2" WHITE MULTI-PACKED square (right sides together) and sew 1/4" on EACH SIDE of the line you drew. Then, cut the half-square triangles apart ON the line you drew. You will end up with TWO (2) half-square triangles per square. Press toward the darkest fabric. Clip the corners. Repeat for the remaining set of squares of the same fabrics.





Aurifil thread suggestions: #2021, #2311, #2543, #21015, #210102

Download your "Modern Framed Classics: Bright & Beautiful" 2015 Block of the Month FREE quilt pattern from www.BOMquilts.com, quilt fabric kit from www.AbbMays.com and Aurifil thread from Aurifil!



"Modern Framed Classics: Bright & Beautiful" 2015 BOM Quilt



An Original Quilt Designed by TK Harrison, BOMquilts.com Brought to you by BOMquilts.com, AbbiMays.com & Aurifil Thread



The 2015 block of the month quilt joins the growing trend of the modern quilt movement with classical quilt blocks pieced within modern frames. These attributes, along with this bold fabric combination, is what makes it Bright and Beautiful! This BOM quilt is for confident beginners up to advanced quilters.

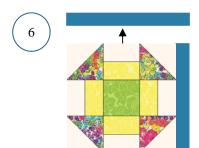
www.BOMquilts.com!

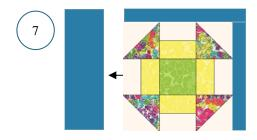
All Seams 1/4"
Finished Quilt = 75" x 95"
Finished Block for Quilt = 18"
Unfinished Block for Quilt = 18 1/2"

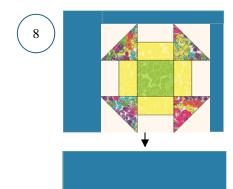














Aurifil thread suggestions: #2021, #2311, #2543, #21015, #210102

Download your "Modern Framed Classics: Bright & Beautiful" 2015 Block of the Month FREE quilt pattern from www.BOMquilts.com, quilt fabric kit from www.AbbMays.com and Aurifil thread from Aurifil!

BOMquilts.com



"Modern Framed Classics: Bright & Beautiful" 2015 BOM Quilt



An Original Quilt Designed by TK Harrison, BOMquilts.com Brought to you by BOMquilts.com, AbbiMays.com & Aurifil Thread



The 2015 block of the month quilt joins the growing trend of the modern quilt movement with classical quilt blocks pieced within modern frames. These attributes, along with this bold fabric combination, is what makes it Bright and Beautiful! This BOM quilt is for confident beginners up to advanced quilters.

www.BOMquilts.com!

All Seams 1/4"
Finished Quilt = 75" x 95"
Finished Block for Quilt = 18"
Unfinished Block for Quilt = 18 1/2"

Cutting to Finish Your Quilt	
White Multi-Packed Floral & Birds	Cut EIGHT (8) 2 1/2" x 18 1/2" strips (left & right block Sashing)
White Multi-Packed Floral & Birds	Cut & piece THREE (3) 2 1/2" x 58 1/2" strips (top & bottom block Sashing)
Green Tonal Floral	Cut & piece TWO (2) 2 1/2" x 78 1/2" strips (left & right Border #1)
Green Tonal Floral	Cut & piece TWO (2) 2 1/2" x 62 1/2" strips (top & bottom Border #1)
White Multi-Packed Floral	Cut & piece TWO (2) 6 1/2" x 82 1/2 strips (left & right Border #2)
White Multi-Packed Floral	Cut & piece TWO (2) 6 1/2" x 74 1/2" strips (top & bottom Border #2)
Blue Floral Tonal	Cut & piece enough 2 1/2" x WOF strips for Binding your quilt



Aurifil thread suggestions: #2021, #2311, #2543, #21015, #210102

Download your "Modern Framed Classics: Bright & Beautiful" 2015 Block of the Month FREE quilt pattern from www.BOMquilts.com, quilt fabric kit from www.AbbMays.com and Aurifil thread from <a href="maintaingai

BOMquilts.com



"Modern Framed Classics: Bright & Beautiful" 2015 BOM Quilt



An Original Quilt Designed by TK Harrison, BOMquilts.com Brought to you by BOMquilts.com, AbbiMays.com & Aurifil Thread





Aurifil thread suggestions: #2021, #2311, #2543, #21015, #210102

CONGRATULATIONS! You are now ready to make your quilt sandwich and have your "Modern Framed Classic" quilt quilted!