## TT 25 Days Until Christmas 2007 BOM Project from BOMQuilts.com & AbbiMays.com Block 12 - October 20, 2007



Finished Blocks to Measure 10" square.

Three Blocks each for Four Months with Finishing Instructions in the Fifth Month. If you keep up with us, you'll have a new Vintage Christmas Quilt!

> Finished quilt will measure 49" x 61" Finished blocks will measure 10" square



Fabric Yardage - from AbbiMays.com

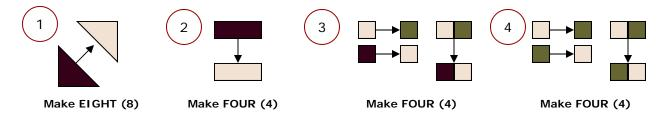
## Fabric For Block Set - Vintage Holiday Prints by April Cornell for Moda Fabrics



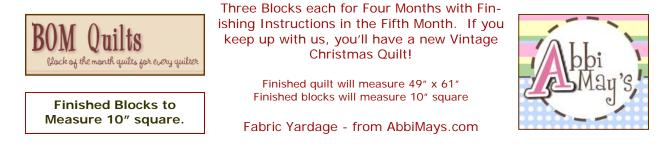
**NOTE:** There are FOUR (4) colorways with the "Vintage Holiday" fabrics - Antique White, Red, Plum and Green. We will give you the color, but please use your own creativity to choose which fabric you'd like to use for the blocks.

**ANOTHER NOTE:** For this block, each time you see a 2 7/8" square, please cut it ONE (1) time diagonally, corner-to-corner, to end up with TWO (2) triangles.

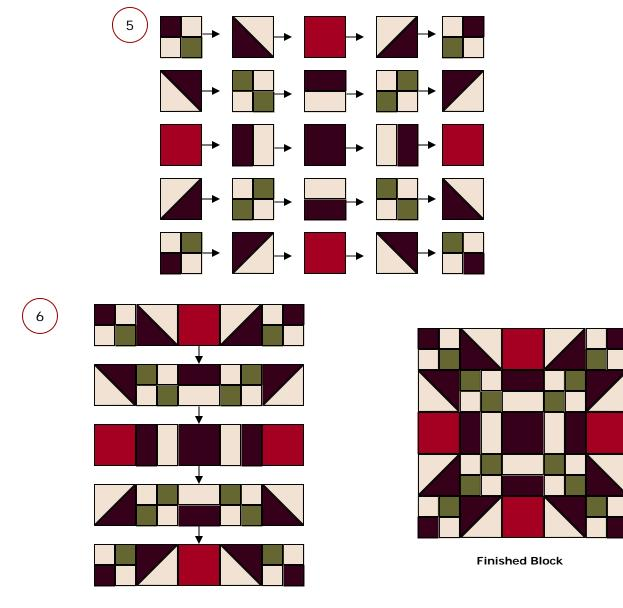
Fabric	Jelly Roll, Charm Pack or Yardage?	Cut
Plum	Charm Pack	Cut FOUR (4) 2 7/8" squares
Plum	Jelly Roll	Cut ONE (1) 2 1/2" square
Plum	Scraps	Cut FOUR (4) 1 1/2" x 2 1/2" strips
White	Charm Pack	Cut FOUR (4) 2 7/8" squares
White	Scraps	Cut FOUR (4) 1 1/2" x 2 1/2" strips
Red	Jelly Roll	Cut FOUR (4) 2 1/2" squares
Plum	Scraps	Cut FOUR (4) 1 1/2" squares
Green	Scraps	Cut TWELVE (12) 1 1/2" squares
White	Scraps	Cut SIXTEEN (16) 1 1/2" squares
White	Scraps	Cut FOUR (4) 1 1/2" x 2 1/2" strips



## TT 25 Days Until Christmas 2007 BOM Project from BOMQuilts.com & AbbiMays.com Block 12 - October 20, 2007



## Fabric For Block Set - Vintage Holiday Prints by April Cornell for Moda Fabrics



©2007 BOMQuilts.com - All Rights Reserved For Personal Use ONLY