


Krazy Krakow

Finished Quilt Size = 54" square

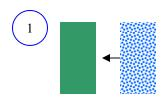




Fabric Requirements - Krakow fabric by Mark Lipinski		
Color	Fabric Amount	
Light	3/4 yard = 3 fat quarters	
Medium	3/4 yard = 3 fat quarters	
Dark	1 yard = 4 fat quarters	
Black (sashing, binding)	SIXTEEN (16) Jelly Roll Strips	

Be creative! You will receive your kit with the fabric amounts listed above, so use your imagination in how you place them in your quilt.

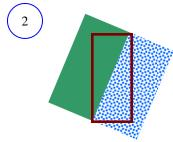
15" finished block size ~ 15 1/2" unfinished block size ~ 1/4" seam allowance ~ Press toward the arrows.



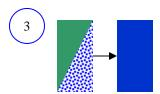
Make FOUR (4)

These instructions are for ONE (1) Sew N'Slash Krazy Krakow Block. Please note you need to make NINE (9) of these blocks to complete this quilt top, as shown.

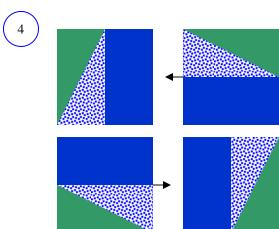
Fabric	Cuts
Light	Cut FOUR (4) 4 1/4" x 9" strips
Dark	Cut FOUR (4) 4 1/4" x 9" strips
Focus (center) Fabric	Cut FOUR (4) 4 1/4" x 8" strips



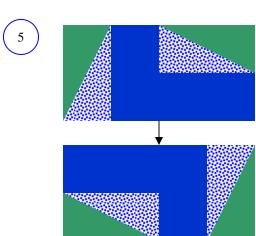
Once you have the 4 1/4" x 9" strips sewn together, lay them on your cutting mat a bit diagonally, so that the top center seam lines up at 4 1/4" and the bottom center seam lines up at 0", then cut on all sides so that you end up with a 4 1/4" x 8" strip. Do this to all FOUR (4) of these blocks.



Make FOUR (4)



Remember! You need to make NINE (9) of these blocks for this quilt top!



© 2009 BOMQuilts.com ~ All Rights Reserved For Personal Use ONLY


BOMQUILTS.COM



Krazy Krakow Finished Quilt Size = 54" square



Fabric cuts from the Black Jelly Roll strips for sashing and finishing your quilt.		
Fabric	Cuts	
Sashing Verticals	Cut SIX (6) 2 1/2" x 15 1/2" strips (should take 3 strips)	
Sashing Horizontals	Using THREE (3) of the strips, piece them so you end up with TWO (2) strips that are 49 1/2" long	
Sashing Border Verticals	Using THREE (3) of the strips, piece them so you end up with TWO (2) strips that are 49 1/2" long (right and left sides of the quilt top)	
Sashing Border Horizontals	Using THREE (3) of the strips, piece them so you end up with TWO (2) strips that are 53 1/2" long (right and left sides of the quilt top)	
Binding	Using FOUR (4) of your strips and some of the scraps from the above- mentioned leftovers, piece them together so you have one long strip to go around your quilt top for the binding.	

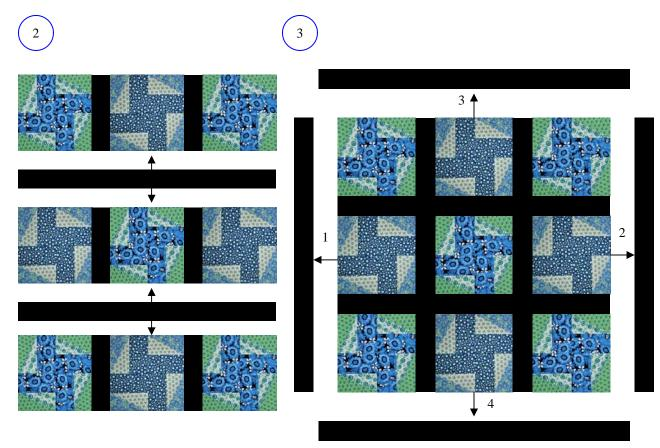


BOMQUILTS.COM



Krazy KrakowFinished Quilt Size = 54" square





Now you can create your quilt sandwich with batting and backing and quilt as desired, then bind your quilt!

